Overview of Business Development Plan

Presented to:

TBD

Proprietary Information

FDI logo is a trademark of Fourth Dimension Invention Other product and company names herein may be the registered trademarks and trademarks of their respective owners. Copyright © 2011 Fourth Dimension Invention All rights reserved.

04-12-2012





Strategic Result

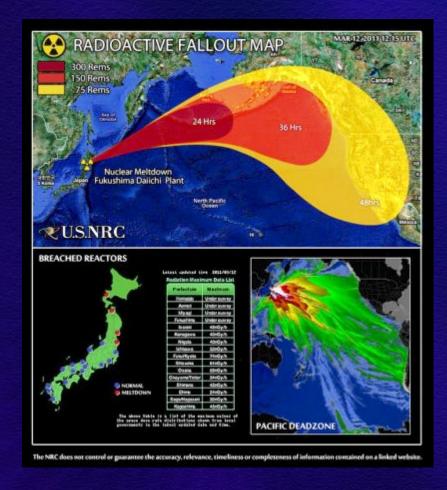
Establish a Corporate Entity Capable of Delivering All Aspects of the Examination and Abatement of Radiation

Value Opportunity

There is NO Single Source Provider in the Marketplace











United States and World Population Estimate



People Business Geography Newsroom Subjects A to Z Search@Cens

U.S. & World Population Clocks



You are here: Census.gov > U.S. and World Population Clocks

U.S. 312,366,694 World 6,966,576,747

05:49 UTC (EST+5) Oct 06, 2011

Coordinated Universal Time (UTC) is the equivalent of Eastern Standard Time (EST) plus 5 hours or Eastern Daylight Saving Time (EDT) plus 4 hours.

Note: The U.S. POPClock is consistent with Census 2010 data and the most recent national population estimates.

Population clocks on the US Census Bureau's Web site will update continuously for one minute and then will update once per minute after the first minute a web page is displayed.

Proprietary Information



Source: http://www.census.gov/main/www/popclock.html



USA West Coast Population

As of the 2010 Census, the estimated population of the Census Bureau's Pacific Region was approximately 47.8 million (56.9 million if Nevada and Arizona are included) - about 15.3% (18.2% with Nevada and Arizona) of US population.



Proprietary Information



Source: http://en.wikipedia.org/wiki/West_Coast_of_the_United_States



Canada West Coast Population

The total population of Western Canada as of the 2011 Census is nearly 10.3 million, including approximately 4.4 million in British Columbia, 3.6 million in Alberta, 1.0 million in Saskatchewan, and 1.2 million in Manitoba.[1] This represents 30.7% of Canada's population.



Proprietary Information



RADEXAM.COM

42.5 Million 2010 Homes in California (Estimated)

State Di	stribution of Apartme	nt Residents, 20	10
State	Population in Occupied Housing Units	Number of Apartment Residents	Share of State Population
Alabama	4,669,482	331,834	7%
Alaska	687,633	57,277	8%
Arizona	6,274,353	676,213	11%
Arkansas	2,842,875	190,035	7%
California	38,529,547	6,003,764	16%
Colorado	4,933,193	623,857	13%
Connecticut	3,458,921	332,122	10%
Delaware	875,356	75,071	9%
District of Columbia	564,432	190,372	34%
Florida	18,421,617	2,172,133	12%
Georgia	9,459,388	996,562	11%
Hawali	1,320,741	169,012	13%
Idaho	1,542,499	83,996	5%
Illinois	12,541,393	1,318,120	11%
Indiana	6,303,698	533,510	8%
lowa	2,951,771	236,906	8%
Kansas	2,780,095	203,291	7%
Kentucky	4,220,396	309,272	7%
Louisiana	4,416,801	292,258	7%
Maine	1,292,022	75,732	696
Maryland	5,647,607	761,804	13%

U.S. Households: Renters & Owners											
Number of Households (000)	% of U.S. Total	Number of Residents (000)									
40,119	34%	98,820									
78,583	66%	207,291									
118,702	100%	306,111									
	Number of Households (000) 40,119 78,583	Number of Households (000) % of U.S. Total 40,119 34% 78,583 66%									

Source: NMHC tabulations of 2011 Current Population Survey, Annual Social and Economic Supplement, US Census Bureau (http://www.census.gov/cps). Updated September 2011.

Massachusetts	6,318,372	780,886	12%
Michigan	9,648,506	774,440	8%
Minnesota	5,175,189	572,649	11%
Mississippi	2,878,072	167,686	6%
Missouri	5,822,089	393,652	7%
Montana	962,049	50,349	5%
Nebraska	1,779,264	172,789	10%
Nevada	2,668,488	412,381	15%
New Hampshire	1,276,655	119,769	9%
New Jersey	8,614,748	1,002,330	12%
New Mexico	2,023,303	126,748	6%
New York	18,806,605	4,406,488	23%
North Carolina	9,304,312	793,398	9%
North Dakota	649,443	90,029	14%
Ohlo	11,229,916	977,071	9%
Oklahoma	3,649,685	253,116	7%
Oregon	3,752,315	422,798	11%
Pennsylvania	12,283,517	845,177	7%
Rhode Island	1,010,223	99,200	10%

South Carolina	4,497,158	347,982	8%
South Dakota	782,413	67,987	9%
Tennessee	6,203,425	520,818	8%
Texas	24,675,975	3,277,302	1396
Utah	2,730,317	220,638	8%
Vermont	600,631	36,698	6%
Virginia	7,784,783	881,118	1196
Washington	6,605,121	804,387	1296
West Virginia	1,804,591	84,716	5%
Wisconsin	5,540,833	515,486	9%
Wyoming	550,748	33,286	6%
Source: American Commu	nty Survey, 2010 1-Year St	rimstes. Updated Se	glember 2011.

Proprietary Information



Source: http://www.nmhc.org/Content.cfm?ItemNumber=55508



1.6 Million 2006 Homes in British Columba, CA (Estimated)

Private households by structural type of dwelling, by province and territory (2006 Census)

(Manitoba, Saskatchewan, Alberta, British Columbia)

	Canada	Man.	Sask.	Alta.	B.C.
			number		
Total households	12,435,520	448,765	387,160	1,256,190	1,642,715
Total persons in households	31,072,420	1,119,525	945,855	3,228,010	4,054,110
Average number of persons in household	2.5	2.5	2.4	2.6	2.5
Single-detached house	6,871,315	307,215	287,665	795,135	805,640
Total persons in households	19,310,825	851,460	766,260	2,297,845	2,246,870
Average number of persons in household	2.8	2.8	2.7	2.9	2.8
Apartment, five or more storeys	1,114,925	37770	10760	55320	117650
Total persons in households	2,030,040	55,475	13,930	84,115	196,095
Average number of persons in household	1.8	1.5	1.3	1.5	1.7
Movable dwelling	163,515	8,830	6,820	38,075	43,295
Total persons in households	365,585	21,860	16,425	94,005	87,735
Average number of persons in household	2.2	2.5	2.4	2.5	2.0
Other dwelling	4,285,760	94,955	81,915	367,665	676,125
Total persons in households	9,365,975	190,725	149,240	752,045	1,523,410
Average number of persons in household	2.2	2.0	1.8	2.0	2.3

Source: Statistics Canada, 2006 Census of Population.

Last modified: 2007-10-12.

Proprietary Information





Source: http://www.statcan.gc.ca/tables-tableaux/sum-som/l01/cst01/famil55c-eng.htm

RadExam.com Domains of Opportunity

(partial list)

Examinations



Abatement



Disposal



Monitoring



ensors



Home



ffice



Dangerous



Dangerous

Minor



onitoring



Persona



Family



High Risk



High Risk



ve Suppor

Education – Training - Information







Develop Business Plan

Proprietary Information



©2012 Fourth Dimension Invention

Strategic Implementation Plan

- 1. Vet Opportunity
- 2. Identify Funding
- 3. Identify Clean Shell Corporation
- 4. Identify BOD and Consultants
- **5. Identify Acquisition Team**
- **6. Identify Management Team**
- 7. Facilitate Acquisitions
- 8. Facilitate Integration
- 9. Facilitate Marketing and Sales
- 10. Implement Exit Plan







Realization Process

(strategic level)



Procure Clean Shell



Subject Specialist Consultants





Establish Strategic Board of Directors

Establish Strategic Executive Management

Funding



Acquisition



Marketing



Sales



Delivery



Proprietary Information



©2012 Fourth Dimension Invention



Strategic Business Plan Summary Development Project Plan Interntaional Relocsation 2012 July 2012 August 2012 26,29 2 | 5 | 8 | 11,14 | 17,20 | 23,26,29 | 1 | 4 | 7 | 10,13 | 16,19 | 22,25 | 28 Task Name Duration Start Deliver Business Concept Presentation to MarMel Communications Develop Strategic Business Plan Summary Document 33 d? 7/2/12 8/15/12 Develop Strategic Business Plan Project Plan (This Document) 7/2/12 7/3/12 Create Test Strategic Business Plan Presentation 8/13/12 7/4/12 29 d? 5 Establish Test Draft 14 d? 7/4/12 7/23/12 Establish implementation Project Plan 7/4/12 Identify Test Presentation Investors 7/5/12 7/5/12 Establish Outline 3 d? 7/6/12 7/10/12 Establish Strategic Plan Document Requirements 7/8/12 4.63 7/6/12 Present and Discuss Requirements 7/9/12 7/9/12 10 Evaluate Feedback 12 7/11/12 7/23/12 Assemble information and Statistics 9 4 7 Establish Delivery Scope 13 Establish Needs Assessment 7/12/12 7/12/12 Establish Deliverable Sets 7/13/12 15 7/13/12 Identify Potential Candidate Providers and Capitalization 7/16/12 7/16/12 16 1 d? 17 Write Test Draft Document 5 d 7/17/12 7/23/12 Establish High-Level Business Description Establish High-Level Phased Budget 7/23/12 7/23/12 20 Establish High-Level Phased investment Establish High-Level Phased Procurement and Delivery 7/17/12 7/23/12 21 Review First Test Draft 2 d 7/24/12 7/25/12 22 Confidential Information of FDI - Page 1 - FDI_IR_Stategio_Business_Plan_Summary_Development_Project_Plan_2012-04-12.mpp

Proprietary Information



Strategic Business Plan Development – Page 1



Strategic Business Plan Summary Development Project Plan Interntaional Relocsation 2012 Task Name Duration Start Finish Evaluate Feedback 23 24 Apply Adjustments and Create Second Draft 25 Review Second Test Draft 26 Evaluate Feedback 8/2/12 8/2/12 Apply Adjustments and Create Final Draft 8/6/12 27 8/3/12 Review Final Test Draft 8/7/12 8/8/12 Secure Non-Disclosure/Non-Compete Contracts 29 8/9/12 8/10/12 Present Test Strategic Business Plan to Pre-Selected Test Investors 30 Establish General Investor Presentation 8/14/12 8/15/12 Evaluate Feedback 8/14/12 8/14/12 32 8/14/12 8/15/12 Apply Adjustments and Create Final Draft Finalize initial investor Presentation List 8/14/12 Secure Non-Disclosure/Non-Compete Contracts 8/16/12 8/17/12 Present to Selected General Investors 2 d 8/20/12 8/21/12 Secure Funding Contracts 8/22/12 8/22/12 Establish Delivery Program Project Plan 8/23/12 8/23/12 Establish Business 8/24/12 8/24/12 implement Funded Strategic Business Plan 8/27/12 8/27/12 8/27/12 8/27/12 integrate Feedback into Strategic Implementation Plan

Proprietary Information



Strategic Business Plan Development - Page 2



Confidential Information of FDI - Page 2 - FDI_IR_Strategic_Business_Plan_Summary_Development_Project_Plan_2012-04-12.mpp



Marketing and Sales



Domains of Opportunity (partial list)

Marketing and Sales Mediums



blink list



diigo



google



newsgator



stumble upon



blog mark



ebay



lastfm



newsvine



technorati



delicious



fackbook



linkedin



paypal



twitter



design bump



favorite



magnolia



picasa



wikio



design float



feed burner



mister wong



reddit



yahoo



design moo



flickr



myspace



rss



yelp



digg



furl



netvibes



simpy



youtube







Projected Financials



Getting Started (Estimated)

Sta	nrtup Investm	ent	
	Month 1	Month 2	Sum
Program Management	10,000	10,000	20,000
Investment Management	20,000	20,000	40,000
Support Staff	1,500	2,500	4,000
Equipment	1,500	3,000	4,500
Communications	300	300	600
Overhead	250	250	500
Total Investment	33,550	36,050	69,600

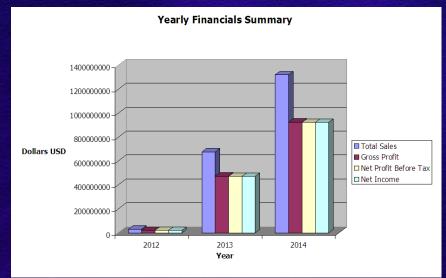




Three Year Income

(Estimated)

INCOME		20)12				:013			21	014	
3	QTR1	QTR 2	QTR3	QTR 4	QTR1	QTR 2	QTR3	QTR 4	QTR1	QTR 2	QTR3	QTR 4
Total Sales	0	750000	4725000	25650000	57902343.75	113090515.1	220879912.4	285380072	307323124	330953391	340516734	342563923
COGS		225000	1417500	7695000	17370703.13	33927154.54	66263973.71	85614021.52	92196937	99286017	102155020	102769177
Gross Profit		525000	3307500	17955000	40531640.63	79163360.6	154615938.7	199766050	215126187	231667374	238361714	239794746
					_							
Interest Expense	 	0	0	0	0	0	0	0	0	0	0	0
M,G&A	 °	367920	568008	568008	512928	512928	485388	485388	451728	439488	439488	439488
FORTS	─ ┃	457000	0700400	47000000	40040740.40	700504000	454400550.3	40000000	044674450	004007004	00700000	000000000
EDITD	 	157080	2739492	17386992	40018712.63	78650432.6	154130550.7	199280662	214674459	231227886	237922226	239355258
Net Profit Before Tax	- ⊪	157080	2739492	17386992	40018712.63	78650432.6	154130550.7	199280662	214674459	231227886	237922226	239355258
Met Profit Derore 141	—⊪—— <u>`</u>	151000	2133432	11300332	40010112.03	10030432.0	134130330.1	133200002	214014433	231221000	231322220	233333230
Taxes	─ ₩		_	0	0	0	0	0	0	0	0	0
14762		⊢ °	· ·	Ů		·		,				, v
Net Income		157,080	2,739,492	17,386,992	40,018,713	78,650,433	154,130,551	199,280,662	214,674,459	231,227,886	237,922,226	239,355,258







Three Year Financials

(Estimated)

10.00					-	M14	-					65		- 1			4	-		-			•	65					-	-					
Andre Chapter to Tale		•	•	•••	•••	****	••••		1700			10000	*****			***		anne		****	*****			******	orane)	****	orașe)							inend	
Control Control	1 1			_						-			:																						:
12.0	: :	:	:	•		-	•	***	***		***	***			***	•••	**		***	***	***	****			120	223	22		- 222	185	:::::	- 211	***	222	12241
Cornell Sequent Sect of Standards Extended. Frame (Standards)					_																														
Comment of the Commen									Ħ																										
Contraction of the Contraction o		-1	-	=	-	_=	_=	- =		_=		-	•	-	-	-	-	_	_=	_=		-=-	-	_=	_=	- =	_=	_=	_=	_	_=		_=	_=	-
Mary Barrel Barrelon Separation of School Separation Separation of School Separation Separation of Separation of Separation Separation of Separation of Separation Se						Ī	ī		Ī			:	ī					•	ī					-	-										
to the day of the total																																			
Colored Services		寸	•	-	-			-		-	-			-					11.00	-	188		-	-		· i	•		•	•	•	Ť	_	•	•
Book Company Street Area (Street) Street A					Ξ		1		=	=	1	1	Ξ	Ξ					1	Ξ			Ħ	1	1		1	E		1	Ξ				=
Section of the State of the Sta		1									ä	H								Ē				=				Ħ							
Professional Processing Professional Annual Processing Professional Annual Processing Professional Professional Processing Professional Processing Professional Processing Professional Processing Professional Processing Professional Processing Professional Processing Professional Processing Professional Processing Professional Professional Processing Professional Processing Professional Professional Profes		1		ij		i	i		ij			ij	i						i			i			i		i	i			i		i		
Service (St. 188)		:		**	-	**	:	-	-	-	::	- ::	-	=			:		::	=		-	::	=	-	::	-	- :		:	-	::	-	-	- 1
Color Spinger	+	-	-			100	1000	1000	100			200													1000	-		100	-				-		
22-	1 : :	4		3	3		3	-	-	3	3	3	:	:	2	3	3	:	3	:	3		:	2	2	3	2	:	:	3	2	3	2	:	:
											- 1	-							-	-								-							
55-				4	-		-	-		-	- 4	4			4	ä									-	- 4		- 4							
				ā	ë		ä	ë		ä	- 4	""	ä		4	ä	÷	4	ā	ě	4	4		ä	ä	d	ä	ä		***	ä	d	- 8	ě	- 4
Notice of the state of the state of		-1			-	1000	100	100	100	100	-	100		100	-			-	100	100	-	1000	-	-	100	10.00	190	130	- 11		1000	1030	100	120.55	



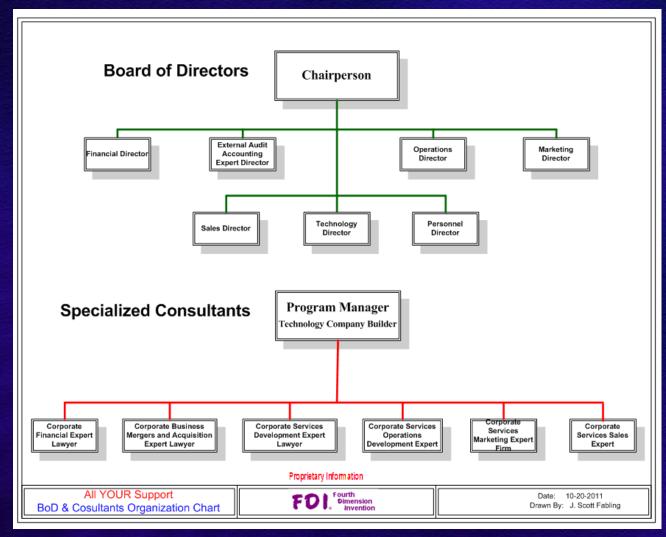




Organizational Structures



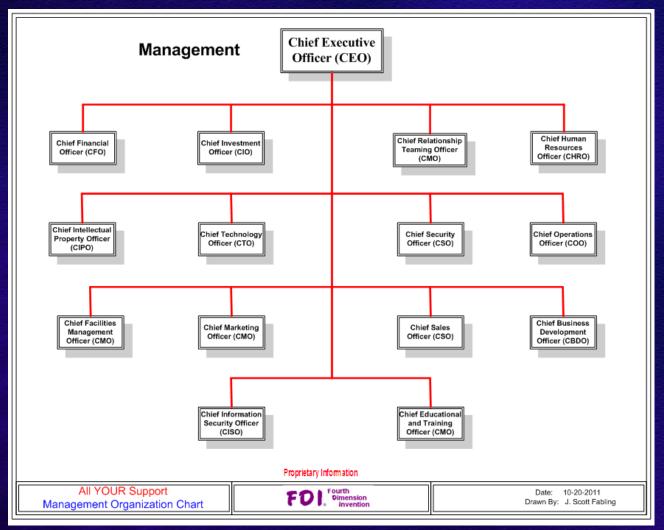
BoD & Consultants Organizational Chart







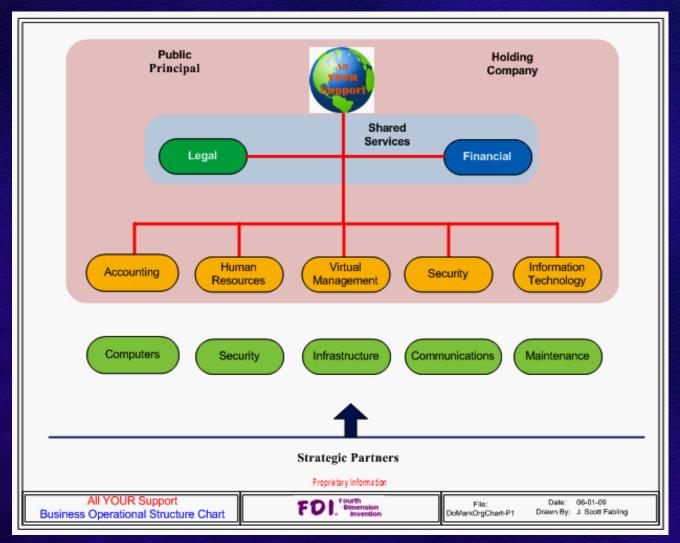
Management Organization Chart







Business Operational Structure Chart









Business Rollout Project Plan

(Proposed)



Strategic Business Implementation Project Plan AllYourSupport 2011-10-21 Task Name Duration Start Deliver Business Concept Presentation to MarMel Communications 9/21/11 9/21/11 Develop Strategic Business Plan Summary Document 33 d? 9/21/11 11/4/11 Secure Non-Disclosure/Non-Compete Contracts 11/7/11 11/8/11 Present to Selected General Investors 11/9/11 11/10/11 Secure Funding Contracts 1 d 11/11/11 11/11/11 Establish Delivery Program Project Plan 1 d 11/14/11 11/14/11 Establish Business 1 d 11/15/11 11/15/11 Implement Funded Strategic Business Plan 344 d? 11/16/11 3/8/13 Integrate Feedback into Strategic Implementation Plan 1 d? 11/16/11 11/16/11 41 42 Engage Personnel Search, Contracting, Management Firm 10 d 11/16/11 11/29/11 Research Market and Secure Personnel Management Firm 43 10 d 11/16/11 11/29/11 0 44 Hire Strategic Consultants 0 d 11/29/11 11/29/11 45 Program Manager - Company Builder 0 d 11/29/11 11/29/11 1/29 Corporate Financial Expert Lawyer 46 0 d 11/29/11 11/29/11 1/29 Corporate Business Mergers and Acquisition Expert Lawyer 0 d 11/29/11 11/29/11 1/29 47 48 Corporate Services Development Expert Lawyer 0 d 11/29/11 11/29/11 49 Corporate Services Operations Development Expert 0 d 11/29/11 11/29/11 1/29 50 Corporate Services Marketing Expert Firm 0 d 11/29/11 11/29/11 1/29 51 Corporate Services Sales Expert 0 d 11/29/11 11/29/11 1/29 Hire Board of Directors 1/2/12 5/1/12 Chairman of the Board 1/2/12 1/2/12 1/2 Financial Director 2/1/12 2/1/12 2/1 Proprietary and Confidential Information of FDI - Page 1 - FDI Strategic Three Year Project Plan 2011-10-20.mpp

Proprietary Information



Business Rollout Project Plan - Page



ID	Task Name	Duration	Start	Finish	alf 2, 2	2011 N D	Half 1, 2012	Half 2, 2012 J A S O N D	Half 1, 201
55	External Audit Accounting Expert Director - SOx Compliant	0 d	5/1/12	5/1/12					
56	Operations Director	0 d	2/1/12	2/1/12			♦ 2/1		
57	Marketing Director	0 d	3/1/12	3/1/12			♠ 3/1		
58	Sales Director	0 d	4/1/12	4/1/12			♦ 4/1		
59	Personnel Director	0 d	1/2/12	1/2/12			△ 1/2		
60	Technology Director	0 d	1/2/12	1/2/12			♦ 1/2		
61	Hire Management Team	110 d	1/2/12	6/1/12		٦			
62	Chief Executive Officer (CEO)	0 d	1/2/12	1/2/12		,	♦ 1/2		
63	Chief Financial Officer (CFO)	0 d	1/2/12	1/2/12		,	→ 1/2		
64	Chief Investment Officer (CIO)	0 d	2/1/12	2/1/12			♦ 2/1		
65	Chief Human Resources Officer (CHRO)	0 d	2/1/12	2/1/12			♦ 2/1		
66	Chief Intellectual Property Officer (CIPO)	0 d	2/1/12	2/1/12			♦ 2/1		
67	Chief Relationship Teaming Officer (CMO)	0 d	3/1/12	3/1/12			♦ 3/1		
68	Chief Technology Officer (CTO)	0 d	3/1/12	3/1/12			→ 3/1		
69	Chief Operations Officer (COO)	0 d	4/1/12	4/1/12			♦ ₁4/1		
70	Chief Security Officer (CSO)	0 d	5/1/12	5/1/12			⇒ 5/1		
71	Chief Business Development Officer (CBDO)	0 d	3/1/12	3/1/12			♦ ٦ ^{3/1}		
72	Chief Information Security Officer (CISO)	0 d	5/1/12	5/1/12			⇒ 5/1		
73	Chief Educational and Training Officer (CMO)	0 d	6/1/12	6/1/12			•	6/1	
74	Chief Facilities Management Officer (CMO)	0 d	4/1/12	4/1/12			♦ 4/1		
75	Chief Marketing Officer (CMO)	0 d	4/1/12	4/1/12			♦ 4/1		
76	Chief Sales Officer (CSO)	0 d	6/1/12	6/1/12			•	6/1	
							·		

Proprietary and Confidential Information of FDI - Page 2 - FDI_Strategic_Three_Year_Project_Plan_2011-10-20.mpp

Proprietary Information

FOI Fourth Dimension Invention

Business Rollout Project Plan - Page

©2012 Fourth Dimension Invention



ID	Task Name	Duration	Start	Finish	alf 2, 2011
77	Establish Corporate Operations	14 d	6/1/12	6/20/12	
78	Establish and Enhance Investor Programs	2 d	6/1/12	6/4/12	² 1
79	Establish Support Personnel and Associated Facilities (Virtual when Possible)	2 d	6/5/12	6/6/12	¹
80	Establish Business Acquisition and Transition Team	2 d	6/7/12	6/8/12	^थ । ४
81	Design and Facilitate Marketing and Sales Programs	2 d	6/11/12	6/12/12	4 4
82	Design and Implement WEB Presence	2 d	6/13/12	6/14/12	4 1 1 4
83	Design and Implement Virtual 6th-Generation Operations Management System	2 d	6/15/12	6/18/12	4 1 1
84	Procure and Facilitate Technology Systems	2 d	6/19/12	6/20/12	4 4
85	Develop and Implement 6th-Generation Virtual Management Platform	85 d	4/1/12	7/26/12	∮
86	Analysis of Marketplace products and Establish Requirements	5 d	4/1/12	4/5/12	⁴
87	Design Prototype Application	40 d	4/6/12	5/31/12	2
88	Write Prototype and Beta Test It	40 d	6/1/12	7/26/12	4
89	Migrate Production Version into Existing Companies	0 d	7/26/12	7/26/12	₹7/26
90	Develop Concierge Management Program	55 d	3/1/12	5/15/12	₹
91	Establish Delivery and Operational Requirements	20 d	3/1/12	3/28/12	²
92	Develop Operational Policies and Procedures	20 d	3/29/12	4/24/12	4
93	Establish Managmement Team and Initial Staffing	15 d	4/25/12	5/15/12	²
94	Migrate Service Program into Existing Businesses	0 d	5/15/12	5/15/12	∑ ∛ s/15
95	Procure and Integrate Set 1 of Strategic Businesses	0 d	6/8/12	6/8/12	²
96	Educational and Training Services - Virtual	0 d	6/8/12	6/8/12	♦ 6/8
97	Malware Abatement and Operating System Maintenance	0 d	6/8/12	6/8/12	♦ 6/8
98	Inside and Outside Cable Plant Design and Implementation	0 d	6/8/12	6/8/12	♦ 6/8

Proprietary and Confidential Information of FDI - Page 3 - FDI_Strategic_Three_Year_Project_Plan_2011-10-20.mpp

Proprietary Information



Business Rollout Project Plan - Page



<u></u>	2011-	10-21						
ID	Task Name	Duration	Start	Finish	alf 2, 2011 A S O N D	JIFIMIAIMIJIJI	lalf 2, 2012 A S O N D	Half 1, 201
99	Home Entertainment Design and Implementation	0 d	6/8/12	6/8/12		♦ 6/8		
100	Communications Systems Design and Implementation	0 d	6/8/12	6/8/12		♦ 6/8		
101	Hardware Maintenance and Support On-Site and Depot Delivery	0 d	6/8/12	6/8/12		♦ 6/8		
102	Parameter Protection Design and Implementation	0 d	6/8/12	6/8/12		♦ 6/8		
103	Technology Equipment Wholesale and Retail Sales	0 d	6/8/12	6/8/12		♦ 6/8		
104	Warranty and Insurance Services	0 d	6/8/12	6/8/12		♦ 6/8		
105	Telecommunications Systems Design and Implementation	0 d	6/8/12	6/8/12		♦ 6/8		
106	Procure and Integrate Set 2 of Strategic Businesses	0 d	8/31/12	8/31/12			★ 8/31	
107	Educational and Training Services - Virtual	0 d	8/31/12	8/31/12			♦ 8/31	
108	Malware Abatement and Operating System Maintenance	0 d	8/31/12	8/31/12			♦ 8/31	
109	Inside and Outside Cable Plant Design and Implementation	0 d	8/31/12	8/31/12			♦ 8/31	
110	Home Entertainment Design and Implementation	0 d	8/31/12	8/31/12			♦ 8/31	
111	Communications Systems Design and Implementation	0 d	8/31/12	8/31/12			♦ 8/31	
112	Hardware Maintenance and Support On-Site and Depot Delivery	0 d	8/31/12	8/31/12			♦ 8/31	
113	Parameter Protection Design and Implementation	0 d	8/31/12	8/31/12			♦ 8/31	
114	Technology Equipment Wholesale and Retail Sales	0 d	8/31/12	8/31/12			♦ 8/31	
115	Warranty and Insurance Services	0 d	8/31/12	8/31/12			♦ 8/31	
116	Telecommunications Systems Design and Implementation	0 d	8/31/12	8/31/12			♦ 8/31	
117	Procure and Integrate Set 3 of Strategic Businesses	0 d	11/30/12	12/1/12			*	11/30
118	Educational and Training Services - Virtual	0 d	12/1/12	12/1/12			•	121
119	Malware Abatement and Operating System Maintenance	0 d	11/30/12	11/30/12			•	11/30
120	Inside and Outside Cable Plant Design and Implementation	0 d	11/30/12	11/30/12			•	11/30
						<u> </u>		:

Proprietary and Confidential Information of FDI - Page 4 - FDI_Strategic_Three_Year_Project_Plan_2011-10-20.mpp

Proprietary Information



Business Rollout Project Plan - Page 4

©2012 Fourth Dimension Invention



ID	Task Name	Duration	Start	Finish	alf 2, 2011	Half 1, 2012	Half 2, 2012 Half 1, 201
		ليسل			AISIOINID	J F M A M J	JASONDJFMAM
121	Home Entertainment Design and Implementation	0 d	11/30/12	11/30/12			♠ 11/30
122	Communications Systems Design and Implementation	0 d	11/30/12	11/30/12			♦ 11/30
123	Hardware Maintenance and Support On-Site and Depot Delivery	0 d	11/30/12	11/30/12			♦ 11/30
124	Parameter Protection Design and Implementation	0 d	11/30/12	11/30/12			4 11/30
125	Technology Equipment Wholesale and Retail Sales	0 d	11/30/12	11/30/12			4 11/30
126	Warranty and Insurance Services	0 d	11/30/12	11/30/12			4 11/30
127	Telecommunications Systems Design and Implementation	0 d	11/30/12	11/30/12			♠ 11/30
128	Procure and Integrate Set 4 of Strategic Businesses	0 d	2/1/13	2/1/13			* -2/1
129	Educational and Training Services - Virtual	0 d	2/1/13	2/1/13			♦ 2/1
130	Malware Abatement and Operating System Maintenance	0 d	2/1/13	2/1/13			♦ 2/1
131	Inside and Outside Cable Plant Design and Implementation	0 d	2/1/13	2/1/13			♦ 2/1
132	Home Entertainment Design and Implementation	0 d	2/1/13	2/1/13			♦ 2/1
133	Communications Systems Design and Implementation	0 d	2/1/13	2/1/13			
134	Hardware Maintenance and Support On-Site and Depot Delivery	0 d	2/1/13	2/1/13			♦ 2/1
135	Parameter Protection Design and Implementation	0 d	2/1/13	2/1/13			
136	Technology Equipment Wholesale and Retail Sales	0 d	2/1/13	2/1/13			
137	Warranty and Insurance Services	0 d	2/1/13	2/1/13			
138	Telecommunications Systems Design and Implementation	0 d	2/1/13	2/1/13			
139	Expand Acquisitions and Enhance Profitability	0 d	3/8/13	3/8/13			₲ 3/8

Proprietary and Confidential Information of FDI - Page 5 - FDI Strategic Three Year Project Plan 2011-10-20.mpp

Proprietary Information



Business Rollout Project Plan - Page 5





Business Service Deliverables



(partial list)

Examinations



Food



Supplies



Home



Office



Personal



Family

Examine Food

Homes

Offices

Transportation





(partial list)

Abatement



Minor



Dangerous



High Risk

Generate Abatement Plan

Manage Abatement Operation

Validate Cleanup





(partial list)

Disposal



Minor



Dangerous



High Risk

Establish Disposal Plan

Manage Disposal Operation

Validate Results





(partial list)

Monitoring



Sensors



Monitoring



Live Support

Design and Installation of Monitor Sensors

Centralized Monitoring

Live Support





(partial list)

Education – Training - Information





Distance-Learning Internet-Based Formalized Education Programs
Interactive Internet-Based Product-Centric Tutorial Training Programs
Subject-Oriented Reference Libraries
Real-time Phone and On-Line Help Desk Chat Support







Delivery Methods

Proprietary Information



©2012 Fourth Dimension Invention

Current Marketplace (partial list)

Inspection Tools



Professional



End User



Sensors





Current Marketplace (partial list)

Inspection Types



Thorough



Exposure Sites



Drive Through



